
# **Labtainers Cybersecurity Lab Exercises**

CAE Tech Talk February 2022

Michael Thompson
Department of Computer Science
Naval Postgraduate School





#### Overview – What is Labtainers?

- A collection of fully provisioned free cyber exercises
- All within a local VM or a VM on the cloud
- Docker containers for efficiency & provisioning
- With automated assessment of student progress
- Individualized labs to discourage sharing
- A framework and tools for creating and deploying new labs



# Experiential learning is desirable, but ...

- Institutional infrastructure may be absent
- Labs difficult to build and maintain
  - Overworked instructors need well-vetted labs
- Student platform diversity introduces problems
  - Different operating systems, libraries, software tools, etc.
  - Platform setup for lab distracts from learning objectives
  - Lab results vary widely due to configuration differences
- Experiential labs require exploration
  - How is this facilitated and observed?
- Students may share or reuse other work
  - Need individualized labs, but grading effort becomes large

## **Labtainers Objectives**

#### Consistent and Fair

- Students execute labs in identical environments
- Instructors see consistent results and assess students on their work rather than environmental effects

#### <u>Parameterizable</u>

- Labs configured so each student's work can be unique
- Labs are same level of difficulty for all students
- Uniqueness should not complicate assessment

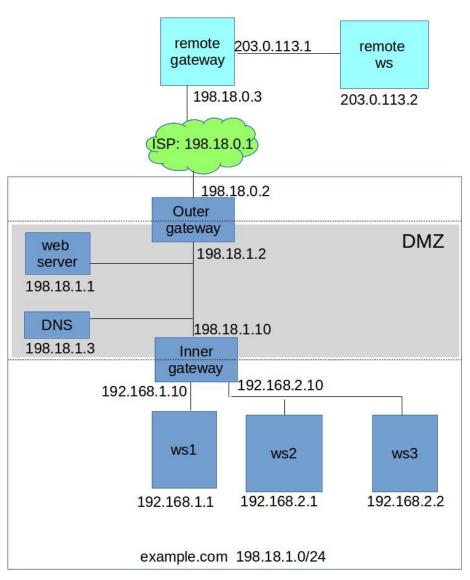
## Support for Automatic Assessment

- Generate & collect artifacts from student work, e.g., program outputs
- Provide instructors with insight into student progress per lab goals.

# **Stand-alone Linux Cybersecurity Labs**

- Multi-component network topologies
  - Packaged using Docker containers
  - Pre-configured execution environments
- Local to student's computer
  - One Linux host, (e.g., VM) runs many containers
  - No per-lab provisioning required by the student
- Cloud-based option, e.g., Azure and GCP
  - Free education accounts managed by student
  - Solves Mac M1 chip issue (won't run X86 VMs)
- Public repository of labs & open framework

## Run This Network on a Laptop





#### **Docker containers**

- Namespace isolation: like a VM but less overhead
  - Commercial product with massive user base
  - Application vendors deploy for consistent environments
  - We break the model by running full Linux services
- Student laptop can run many containers
  - But may be bogged down by 2 or more VMs
  - Enables labs with many networked components
- All containers share Linux kernel with host
  - But can have distinct packages & library versions
  - Containers limited to Linux (mixed distributions)

# **Automated Provisioning**

- Student interacts with one Linux VM desktop
- Starting a lab pulls all necessary container images
- Containers created along with virtual networks
- Student sees multiple terminals and/or GUI apps
- Interacts with multiple computers
  - Each is fully provisioned
  - And instrumented to record results



#### **Parameterization**

- Individualizes labs for each student (optional)
- Random number seed based on student ID
- Example: size of buffer to overflow
  - Symbolic replacement of value in source code
  - Vulnerable program compiled during first run
  - Affects offset of return address to overwrite
- Individualizing Cybersecurity Lab Exercises with Labtainers
  - http://ieeexplore.ieee.org/document/8328979/



- Student activity and files collected as artifacts
  - Mostly transparent to students
  - bash hooks capture stdin & stdout into timestamped files
  - Artifacts forwarded to instructor
- Instructor tools assess student performance
  - Expected results as defined by lab designer
  - Insight into student progress and exploration
- Makes individualized labs practical



#### Roles in the World of Labtainers

## Designer

SME who works with instructor to create labs based on learning objectives. Fine tunes and updates labs. May define assessment criteria.



#### Instructor

Defines learning objectives. Works with (or is) designer. Ensures student readiness to perform labs and conducts assessments.



#### Student

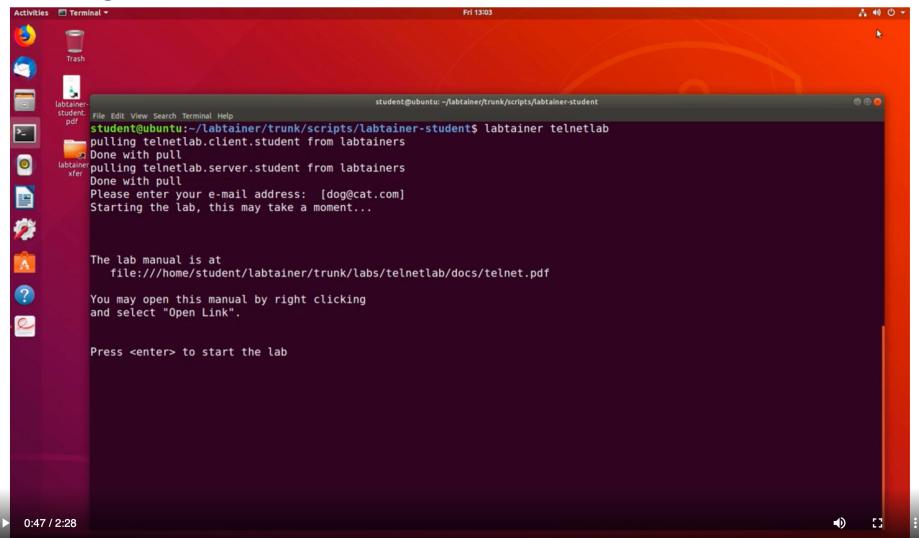
Performs lab exercise. Learns! Delivers results to instructor for assessment.



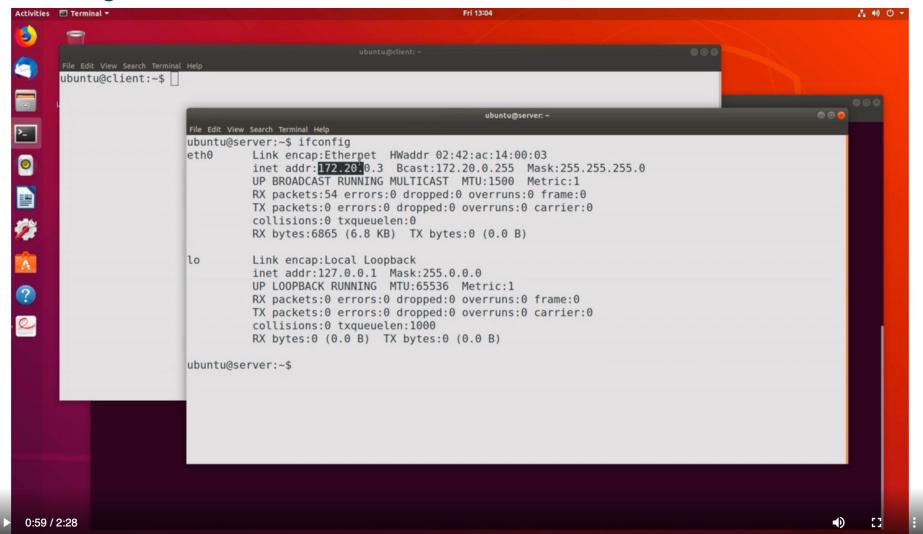
#### **Student Workflow**

- Student installs a VM appliance or creates VM on the cloud
- Performs lab exercises as directed by instructor
- Artifacts are automatically collected into a zip file
- Student sends zip file to instructor, e.g., via an LMS

#### Performing a Lab



#### Performing a Lab

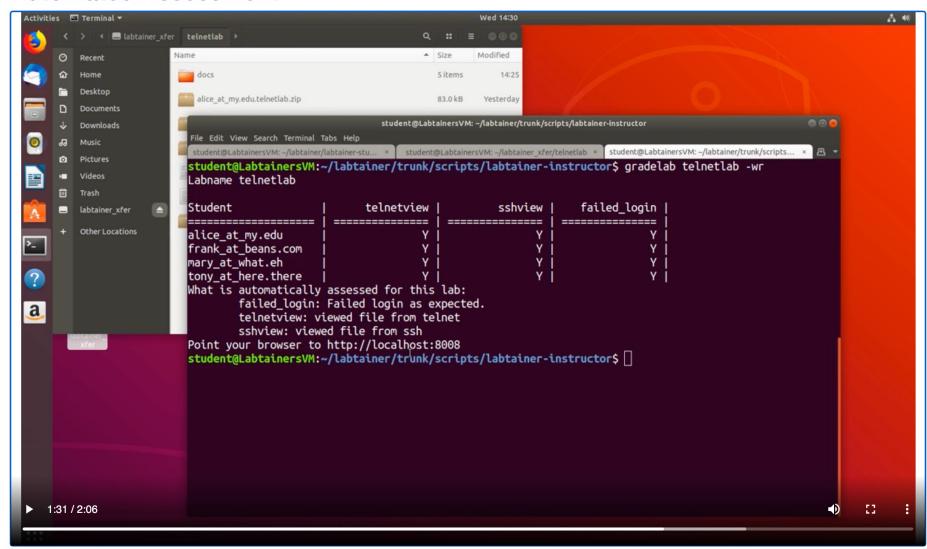


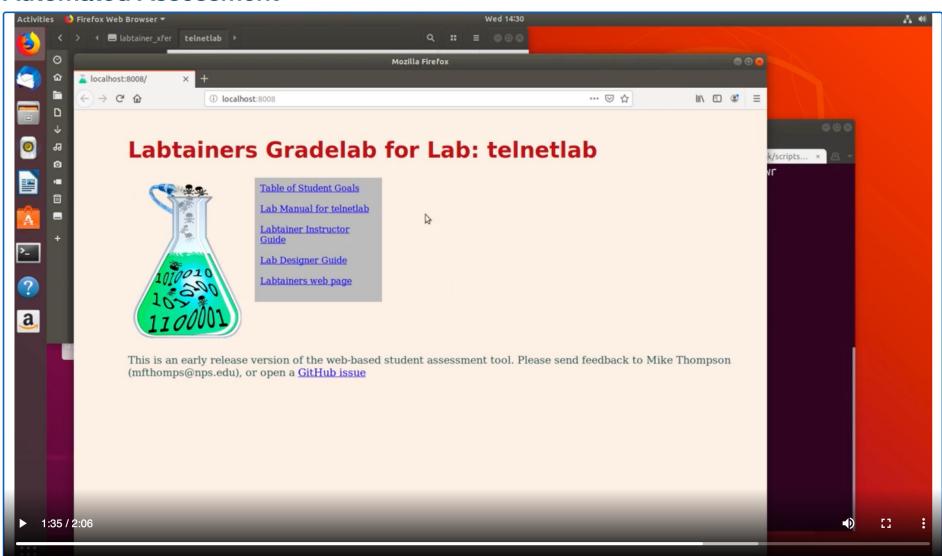


#### **Instructor Workflow**

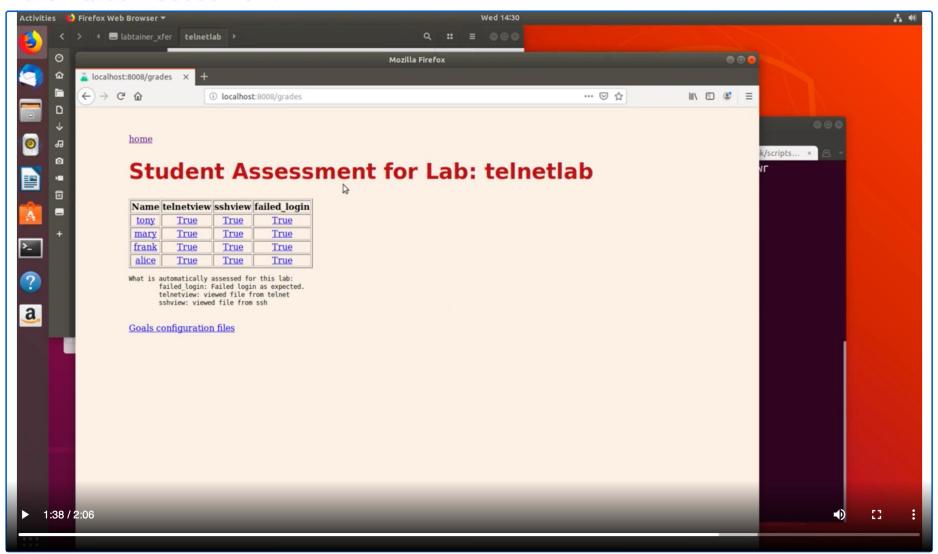
- Instructor collects zip files into a directory
- Runs grading tool and views table of student progress
- Optional browser-based deep dive into student activity

Collected artifacts may include lab reports











# More than 50 Existing Labs

- Software vulnerabilities, e.g., buffer overflow
- Networking, e.g., arp-spoof, DNS-spoof, Snort
- Operations, e.g., ACLs, system logs
- Web, e.g., cross site scripting (OWASP IModules)
- Cryptography, e.g., hashing, VPNs
- Industrial control systems (PLCs)



## Find labs using keywords

```
student@LabtainersVM: ~/labtainer/labtainer-student
File Edit View Search Terminal Help
sql injection
ssh
ssh agent
ssl
symmetric keys
syn flood
syslog
tcp/ip
tcpdump
teleportation
telnet
traffic analysis
trojan horse
tshark
users
VDN
vpn gateway
vulnerability
wireshark
xsite
xsrf
student@LabtainersVM:~/labtainer/labtainer-student$ labtainer -f ssh
denyhost -- Explores the use of denyhosts to limit SSH login attempts from IP addresses.
ssh-agent -- Use of an SSH agent SSHing to remote computers without entering a passphrase for each access.
sshlab -- Use of a public/private key pair to access a server via ssh.
telnetlab -- Illustrates the telnet protocol transmission of plain-text passwords.
student@LabtainersVM:~/labtainer/labtainer-student$
```

## Finding labs with Labpacks

scudenc@LadcainersvM: ~/ladcainer/ladcainer-scudenc

```
File Edit View Search Terminal Help
ssh-agent -- Use of an SSH agent SSHing to remote computers without entering a passphrase for each access.
sshlab -- Use of a public/private key pair to access a server via ssh.
telnetlab -- Illustrates the telnet protocol transmission of plain-text passwords.
student@LabtainersVM:~/labtainer/labtainer-student$ labpack
List of installed Labpacks:
        network-intro -- Introduction to basic network concepts
        networks -- Network security labs
        operations -- Computer security operations and administration
        crypto -- Applied cryptography
        access -- Authentication and access control
        net-traffic -- Network traffic analysis
       web-security -- Web security labs
        vuln -- Software vulnerability analysis and exploitation
        ics -- Industrial Control Systems / Operational Technology
usage: labpack [-h] [-a ADD] [-u] [name]
Track performance of labs in a Labpack
positional arguments:
                     The Labpack to track.
  name
optional arguments:
  -h. --help
                    show this help message and exit
 -a ADD, --add ADD Get a Labpack from a URL.
                    Update Labpacks for this installation.
  -u. --updates
student@LabtainersVM:~/labtainer/labtainer-student$
```



#### Lab content

- Each exercise has a lab manual for student reference
- Labs optionally support automated assessment (most do)
- Students can use automated assessment to check work
- Some lab have interactive quiz questions
- Most labs have "solution" scripts, contact me for those

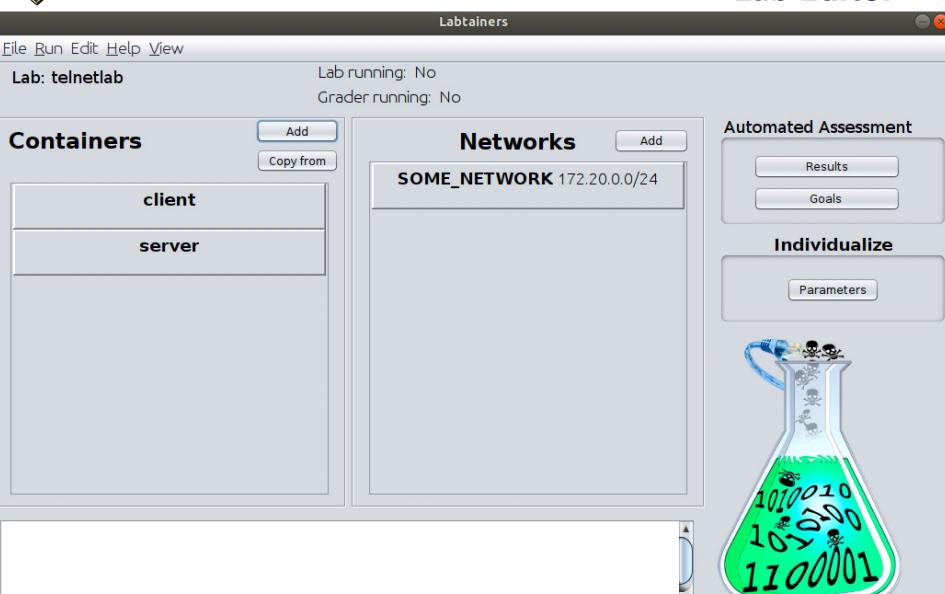


#### **Create new labs**

- Lab editing tool for GUI-based lab creation
- Provision each container in the lab
- Network definitions; configuration settings; etc.
- Creates a set of container images and config files
- Publish as "IModules" and share with others
- Or customize existing labs and or lab manuals

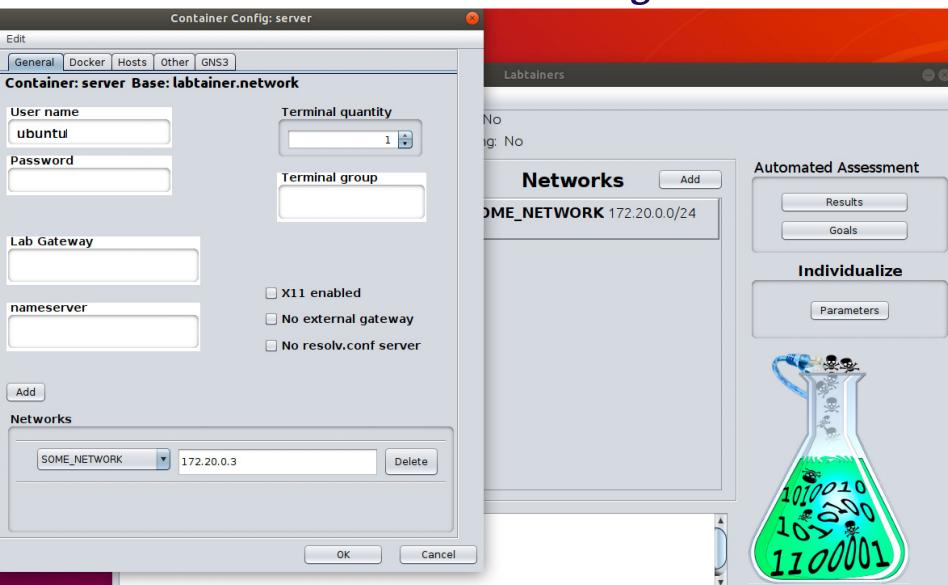


## **Lab Editor**





# **Configure a Container**

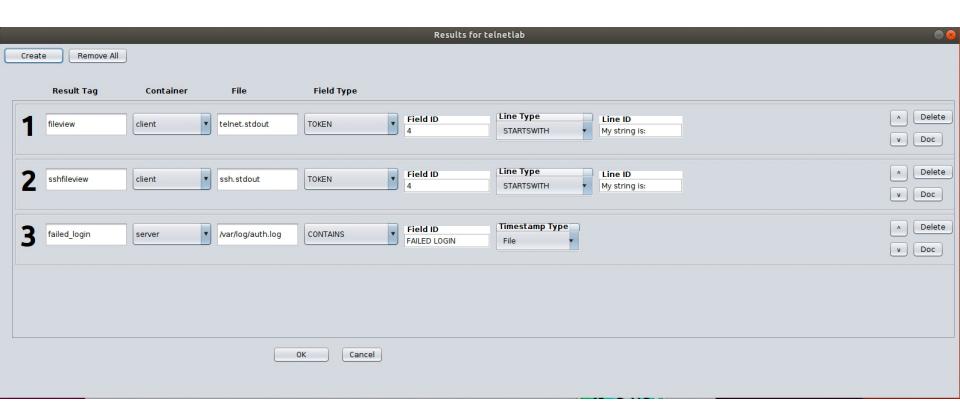


# Add Packages in Dockerfile

```
File Edit View Search Terminal Help
ARG registry
FROM $registry/labtainer.network
ARG lab
ARG labdir
ARG imagedir
ARG apt source
ARG user name
ENV APT SOURCE $apt source
RUN /usr/bin/apt-source.sh
RUN apt-get update && apt-get install -y --no-install-recommends \
    telnetd
ADD $labdir/sys $lab.tar.gz /
RUN useradd -ms /bin/bash $user name
RUN echo "$user name:$user name" | chpasswd
RUN adduser Şuser name sudo
USER $user name
ENV HOME /home/$user name
ADD $labdir/$lab.tar.gz $HOME
USER root
CMD ["/bin/bash", "-c", "exec /sbin/init --log-target=journal 3>&1"]
```



# **Example Artifact Identification**





#### Resources

- Labtainers web page: <a href="https://nps.edu/web/c3o/labtainers">https://nps.edu/web/c3o/labtainers</a>
  - Links to VM appliance
  - Student guide describes use of cloud based VMs
- Video tutorials on installation, use and assessment
- Student guide and Instructor guide
- Lab Designer Guide (how to build your own)
- IModules shared from other developers
- Published papers
- https://github.com/mfthomps/Labtainers
- Write me!

# Labtainers <a href="mailto:nps.edu/web/c3o/labtainers">nps.edu/web/c3o/labtainers</a>

### Contact

Cynthia Irvine <u>irvine@nps.edu</u>
Mike Thompson <u>mftomps@nps.edu</u>

Department of Computer Science Naval Postgraduate School Monterey, CA 93943 U.S.A

The Labtainer framework and labs were developed with funding from the National Science Foundation and the DoD CySP program. Views expressed here do not necessarily represent those of NSF or the DoD. Many of the Labtainer exercises derive from the SEED project at Syracuse University, http://www.cis.syr.edu/~wedu/seed/labs.html.

